# Year 8 - Art - Topic: Environment

# \*

#### THE LEARNING JOURNEY

- Produce Research on the Theme/Title
- Produce detailed drawings from images/ photographs
- Focus on The Formal Elements
  - LINE
  - TONE
  - TEXTURE
  - COLOUR
  - SHAPE
  - FORM
  - PATTERN
- Explore different media & techniques
- Look at the featured artist(s)
- Produce evidence of your understanding of the artist's work
- Develop ideas taking influence from the artist
- Evaluate, What can you improve?
- Produce a response to the theme/ artist
- Display


During this project, the environment will be your inspiration. There will be a focus on recording in a range of media from primary and secondary sources, with a three-dimensional final outcome.

**FEATURED ARTISTS**- pupils will look at one or more of these.



Yellena James










Elin Thomas

Carston Holler

**KEY VOCABULARY** 

Line	Path of a moving point.
Tone	Areas of light and darkness in a drawing or painting.
Shape	The outline. A 2-dimensional space.
Form	A 3-dimensional shape or sculpture.
Colour	One of the formal elements.
Pattern	A repeated design or motif.
Texture	The surface quality of something, it can be real or implied.
Construct	Create or make.



### **Examples of students work**





## Year 8 - Art - Topic: Creatures

#### THE LEARNING JOURNEY

- Produce Research on the Theme/Title
- Produce detailed drawings from images/photographs
- Focus on The Formal Elements
  - LINE
  - TONE
  - **TEXTURE**
  - COLOUR
  - SHAPE
  - **FORM**
  - **PATTERN**
- Explore different media & techniques
- Look at the featured artist(s)
- Produce evidence of your understanding of the artist's work
- Develop ideas taking influence from the artist
- Evaluate, What can you improve?
- Produce a response to the theme/ artist
- Display

## **Example of students work**



During this project, your inspiration will be creatures. There will be a focus on the exploration of different media which will lead to a collaborative final piece.

**FEATURED ARTISTS**- pupils will look at one or more of these.










Carolyn Gavin Lilia D

#### **KEY VOCABULARY**

Gwen Seeml

Composition	The way an artwork is put together using the formal elements.
Collaborate	Work jointly on a piece of artwork.
Painting	The action of using paint to create an image or decorate a surface.
Photography	The art or practice of taking and editing photos.
Colour	One of the formal elements.
Pattern	A repeated design or motif.
Texture	The surface quality of something it can be real or implied.
Illustration	A representation of an image through the eyes of an artist.



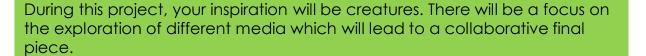


#### THE LEARNING JOURNEY

- Produce Research on the Theme/Title
- Produce detailed drawings from images/photographs
- Focus on The Formal Elements
  - LINE
  - **TONE**
  - **TEXTURE**
  - COLOUR
  - SHAPE
  - **FORM**
  - **PATTERN**
- Explore different media & techniques
- Look at the featured artist(s)
- Produce evidence of your understanding of the artist's work
- Develop ideas taking influence from the artist
- Evaluate, What can you improve?
- Produce a response to the theme/ artist
- Display

## **Example of students work**





#### **FEATURED CULTURES**- pupils will look at one or more of these.







The evil eye



#### **KEY VOCABULARY**

Artefact	An object made by a human being, typically one of cultural or historical image.
collaborate	Work jointly on a piece of artwork.
Colour	One of the formal elements.
Culture	The ideas, customs and social behaviour of a particular or society.
Composition	The way an artwork is put together using the formal elements.
Pattern	A repeated design or motif.
Sculpture	The art of making a 3-dimensional art form.
Symbolic	The representation of a subject or idea using a motif.

#### **MEDIA**

Colouring Pencils



Cardboard Sculpture



Wire



Poster Paint



Textiles



